

Benchmark Rates Liquidity Monitor

March 2021 | Issue 3

ESTR volumes are up in March, with trading in the long-end of the curve accelerating. SONIA volumes overtake GBP LIBOR swaps trading for key long-term tenors.

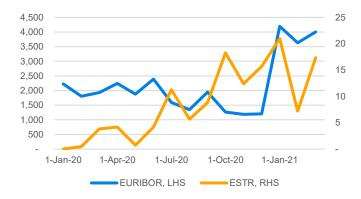
ESTR monthly trade count is back to 140 in March, with trading volumes recovering close to 20bln EUR.

In March trading volumes in 30Y tenor in ESTR swaps almost match EONIA volumes at 1.8bln EUR. 20Y point in ESTR is also catching as a clear evidence of a gradual rising liquidity. The short-end of the EUR curve is still dominated by EONIA swaps.

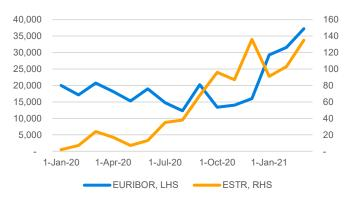
The ratio of SONIA to GBP LIBOR trade count continues to rise: SONIA swaps with 5Y, 10Y and 30Y tenors account now at least for 80% of GBP LIBOR swaps. Starting 5Y point there is now more trading volume in SONIA than in GBP LIBOR.

IRS AND OIS TOTAL LIQUIDITY

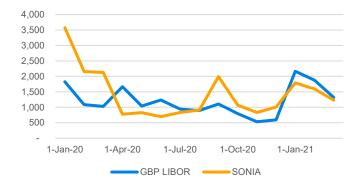
1: EURIBOR AND ESTR MONTHLY TRADING VOLUME (USD BLN)



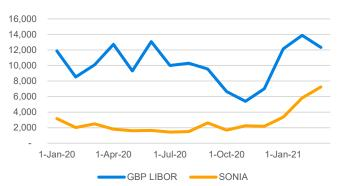
2: EURIBOR AND ESTR MONTHLY TRADE COUNT



3: GBP LIBOR AND SONIA MONTHLY TRADING VOLUME (USD BLN)



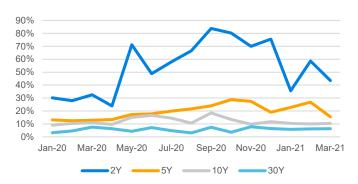
4: GBP LIBOR AND SONIA MONTHLY TRADE COUNT



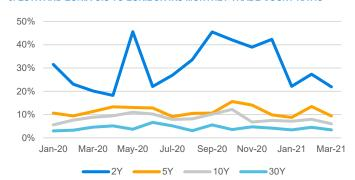
1 milliman.com

IRS AND OIS LIQUIDITY PER TENOR

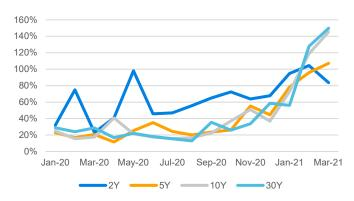
5: ESTR AND EONIA OIS TO EURIBOR IRS MONTHLY VOLUME RATIO



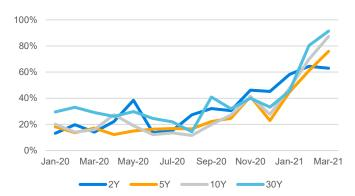
6: ESTR AND EONIA OIS TO EURIBOR IRS MONTHLY TRADE COUNT RATIO



7: SONIA OIS TO GBP LIBOR IRS MONTHLY VOLUME RATIO

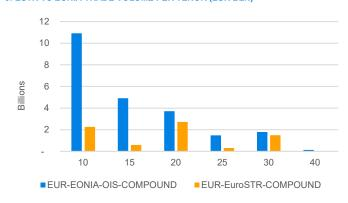


8: SONIA OIS TO GBP LIBOR IRS MONTHLY TRADE COUNT RATIO

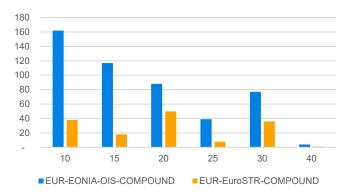


EUR OIS LIQUIDITY - MARCH 2021

9: ESTR VS EONIA TRADE VOLUME PER TENOR (EUR BLN)



10: ESTR VS EONIA TRADE COUNT PER TENOR



Milliman

2 milliman.com

Disclaimer

Milliman Financial Strategies ("Milliman") has compiled the information in this document with care. This information is only intended for eligible counterparties and/or professional investors as referred to in the Financial Supervision Act ("Wft").

This document does not contain (i) an offer of invitation to buy, sell or trade financial instruments (within the meaning of 1: 1 Wft), (ii) no investment recommendation or investment advice (within the meaning of 1: 1 Wft), and (iii) no legal or tax advice. Consult a legal or tax advisor. Milliman recommends that you not to base any investment or other decision solely on the information contained in this document. Milliman is not liable for damage resulting from such an (investment) decision.

The information in this document is (partly) based on information obtained by Milliman from sources believed to be reliable. Milliman does not warrant the reliability of those sources or the accuracy and completeness of the information obtained from those sources. The information in this document is purely informative and you cannot derive any rights from it. All information is a snapshot, unless expressly stated otherwise. The information is not representative of the views of Milliman or its parent companies, subsidiaries or affiliates. Distribution of this document after the original publication date is no guarantee that the information contained herein is still accurate and complete at that later date. Milliman reserves the right to change this information without notice. The used returns on investments in this document is for the purpose of explanation and explanation only. Milliman does not express any expectations about the return or price development of those investments. The value of your investment may fluctuate and past performance is no guarantee for the future. The information in this document is based on assumptions made by Milliman. Assumptions other than those made by Milliman may be made. The conclusions drawn by Milliman are therefore not necessarily correct and / or complete. You may copy the information in this document for your own personal use only. You may not copy, reproduce, distribute, or disclose the information without Milliman's written consent. All information (texts, photos, illustrations, graphics, trade names, logos, and marks) remains the property of or licensed to Milliman and is protected by copyright, trademark and / or intellectual property law. No rights or licenses are transferred when using or accessing this information.

Issued by: Milliman Financial Strategies B.V., with its registered office and office in Amsterdam. Milliman is registered with the Netherlands Authority for the Financial Markets ("AFM") in Amsterdam as an investment firm as referred to in Section 2:96 Wft and is authorized under this license to provide investment services as included in the register kept by the AFM.

For more information, please contact your Milliman consultant.

© 2021 Milliman, Inc. All Rights Reserved. The materials in this document represent the opinion of the authors and are not representative of the views of Milliman, Inc. Milliman does not certify the information, nor does it guarantee the accuracy and completeness of such information. Use of such information is voluntary and should not be relied upon unless an independent review of its accuracy and completeness has been performed. Materials may not be reproduced without the express consent of Milliman.

3 milliman.com